

SREI Infrastructure Finance (SREI IN) Getting Its Mojo Back

BUY

Share Price INR 116

12m Price Target INR 160 (+38%)

Previous Price Target INR 150

In-line results

2Q EPS growth of 39% YoY was in line. 1HFY18 EPS forms 46% of our FY18E forecast. Robust disbursements in commercial equipment (CE) business drove consolidated AUM growth of 18% YoY. In CE business, asset quality improved marginally with healthy NIMs. Project finance business, which is not a focus area for the company, reported subdued growth. We revise our FY19 EPS up by 5% to factor in higher loan growth. Maintain BUY with higher TP INR160 after our EPS revision (1.5x FY19E P/BV, 9% ROE).

Robust growth in CE disbursements

Benefits from pick-up in infrastructure and irrigation-related spending manifested in the form of high volume growth for CE. Disbursements were up 67% YoY for 2Q; this led to AUM growth of 32% YoY. With asset quality issues behind, SREI is focused on higher growth. Net NPLs were 1.5%, down from 3.5% three years back. Margins inched up 45bps YoY to 5.6%. CE loans now account for 65% of consolidated loan book, up from 59% last year. We expect growth momentum in CE loans to continue, supported by aggressive infrastructure spending of the government.

Selective on project finance

Given the bitter NPL experience in project financing, management sounded cautious in this segment of the business. NPLs in project finance have stabilised from 5% in FY16 to 2.2%. However, growth remains elusive. Project finance business AUM grew 2.9% YoY. Overall consolidated AUM grew 18% YoY.

Value-unlocking plans

SREI plans to list its CE subsidiary separately to unlock value. It plans to raise growth capital by dilution of 25% stake in CE business. In our view, the move is positive as it will enable SREI to raise capital given strong growth in the CE segment. We forecast steady ROE improvement from 6.1% in FY17 to 9.2% in FY19.

EVE II (IVID.)	E)////	EV474	E)/40E	E)/40E	E\/00E
FYE Mar (INR m)	FY16A	FY17A	FY18E	FY19E	FY20E
Operating income	9,512	20,534	18,113	21,000	24,431
Pre-provision profit	3,784	11,322	8,343	10,366	12,679
Core net profit	730	2,433	3,507	4,717	6,163
Core EPS (INR)	1	5	7	9	12
Core EPS growth (%)	(49.1)	293.0	38.3	36.6	33.1
Net DPS (INR)	1	1	1	1	1
Core P/E (x)	94.4	24.0	17.4	12.7	9.6
P/BV (x)	1.8	1.3	1.2	1.1	1.0
Net dividend yield (%)	0.4	0.4	0.6	0.8	0.9
Book value (INR)	66	92	98	107	118
ROAE (%)	2.2	6.1	7.3	9.2	10.9
ROAA (%)	0.3	0.8	1.0	1.2	1.4
Consensus net profit	-	-	4,012	5,441	6,949
MKE vs. Consensus (%)	-	-	(12.6)	(13.3)	(11.3)

Vishal Modi vishal@maybank-ke.co.in (91) 22 6623 2607 Anuja Dighe anuja@maybank-ke.co.in (91) 22 6623 2612

Company Description

SREI Infrastructure Finance is a non-banking finance company, which is engaged in equipment financing and project financing.

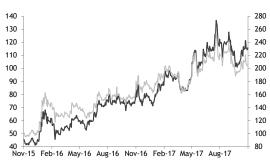
Statistics

52w high/low (INR)	137/71
3m avg turnover (USDm)	4.3
Free float (%)	26.2
Issued shares (m)	503
Market capitalisation	INR58.3B
	USD900M

Major shareholders:

Adisri Investment Ltd	60.4%
Fidelity Investment Trust	6.9%
BNP Paribas Lease Group	5.0%

Price Performance



SREI Infra. Fin. - (LHS, INR) —— SREI Infra. Fin. / BSE SENSEX 30 Index - (RHS, %)

	-1M	-3M	-12M
Absolute (%)	13	(5)	48
Relative to index (%)	7	(7)	24

Source: FactSet

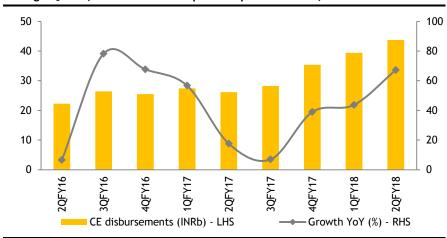
2QFY18 results

Consolidate Income Statement (INRm)	2Q17	1Q18	2Q18	YoY (%)	QoQ (%)
Net Interest Income	2,840	3,140	3,360	18.3%	7.0%
Fee Income	70	140	100	42.9%	-28.6%
Other income	410	520	560	36.6%	7.7%
Non-Interest income	480	660	660	37.5%	0.0%
Total Income	3,320	3,800	4,020	21.1%	5.8%
Employee Cost	534	528	510	-4.4%	-3.3%
Other Operating Expenses	946	1,122	1,150	21.5%	2.5%
Total Operating Expenses	1,480	1,650	1,660	12.2%	0.6%
Operating Profit	1,840	2,150	2,360	28.3%	9.8%
Total Provisions	930	970	990	6.5%	2.1%
PBT	910	1,168	1,370	50.5%	17.3%
Tax	293	357	451	53.9%	26.5%
PAT (after associate share & minorities)	619	763	860	39.0%	12.6%
Balance Sheet (INRm)					
Borrowings	250,780	276,280	301,690	20.3%	9.2%
AUM					
Commercial equipment	202,160	234,530	266,600	31.9%	13.7%
Project Finance	139,700	134,970	143,690	2.9%	6.5%
Consolidated AUM	365,130	392,960	431,250	18.1%	9.7%
Disbursements					
Commercial equipment	26,130	39,390	43,700	67.2%	10.9%
Project Finance	8,840	4,670	16,400	85.5%	251.2%
Total disbursements	34,970	44,060	60,100	71.9%	36.4%
Key Ratios					
Asset quality - Equipment Finance					
Gross NPL (%)	2.6%	2.3%	2.1%	-52bps	-22bps
Net NPL (%)	1.8%	1.6%	1.5%	-33bps	-13bps
Asset quality - Project Finance					
Gross NPL (%)	3.1%	1.8%	2.2%	-90bps	40bos
Net NPL (%)	2.1%	1.1%	1.4%	-70bps	30bps
Profitability					
NIM - Equipment Finance	5.2%	5.7%	5.6%	45bps	-10bps
Gross Spread - Project Finance	1.6%	1.7%	1.8%	20bps	10bps
Tax-rate	32.2%	30.5%	32.9%	71bps	241bps
Capital Adequacy - Standalone					-
CAR (%)	19.3%	19.1%	18.1%	-120bps	-100bps

Source: Company

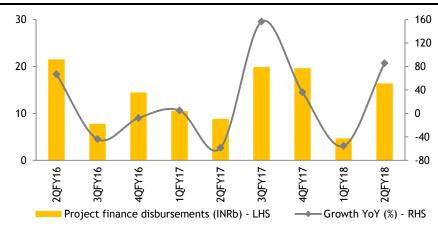
Indian construction equipment industry is expected to grow rapidly given the government's thrust on infrastructure. Higher spending on roads, ports and irrigation projects will drive demand for commercial equipment. We expect CE segment to drive consolidated loan growth at 14% CAGR over FY18-20.

During 2QFY18, CE disbursement picked up to INR43.7b, +67% YoY



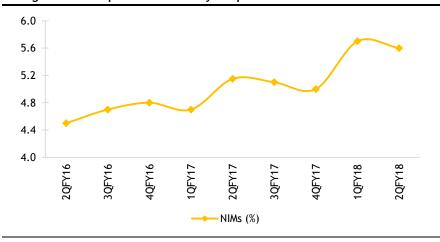
Source: Company

Project finance disbursement increased to INR16.4b, +86% YoY



Source: Company

CE segment NIM expanded to 5.6% by 45bps YoY



Source: Company

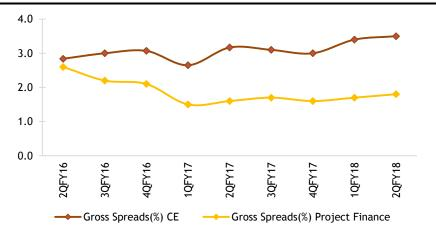


For CE business, asset quality remained stable



Source: Company

Gross spread expanded by 10bps for both businesses



Source: Company

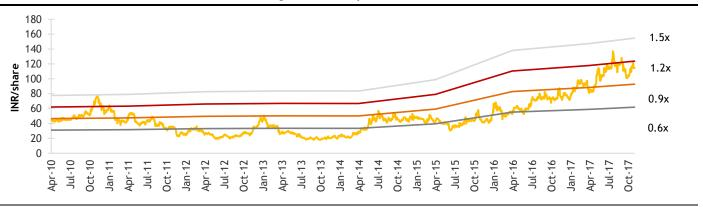


Change in forecasts

Old vs. New Estimates	FY18E, Old	FY18E, New	Change	FY19E, Old	FY19E, New	Change
Income Statement (INRmn)						
Net Interest Income	14,892	14,886	0.0%	16,362	16,766	2.5%
Non-Interest Income	3,277	3,227	-1.5%	4,300	4,235	-1.5%
Total Income	18,169	18,113	-0.3%	20,662	21,000	1.6%
Operating Expenses	9,801	9,770	-0.3%	10,677	10,634	-0.4%
Loan Loss Provisions	3,352	3,362	0.3%	3,483	3,561	2.2%
Pre-provisioning Profits	8,368	8,343	-0.3%	9,985	10,366	3.8%
Reported Profits	3,531	3,507	-0.7%	4,513	4,717	4.5%
Balance Sheet (INRbn)						
Borrowings	292	294	0.4%	334	338	1.4%
Loans	282	287	1.8%	316	327	3.6%
Total Assets	358	360	0.3%	405	410	1.2%
Key Ratios (%)						
ROA (%)	1.0%	1.0%	0.0%	1.2%	1.2%	0.0%
ROE (%)	7.4%	7.3%	0.0%	8.8%	9.2%	0.4%
EPS (INR)	6.7	6.7	-0.7%	8.7	9.1	4.7%
BV (INR)	98.3	98.2	0.0%	106.2	106.6	0.3%
Adj. BV (INR)	91.6	92.1	0.5%	99.6	100.9	1.2%
Net NPA (%)	1.8%	1.6%	-0.2%	1.6%	1.3%	-0.3%

Source: Maybank Kim Eng

1-year forward P/BV band: SREI has room for re-rating with ROE improvement



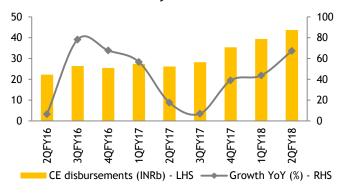
Source: Company, Bloomberg, Maybank Kim Eng



Value Proposition

- India's leading financer to the infrastructure sector. In commercial equipment lending the company has largest market share at 35%.
- CE business is the key driver for loan growth as CE demand picking up; asset quality is improving
- Value unlocking potential by separate listing of CE business, social rural infrastructure (Sahaj), and industrial parks.
- Beneficiary of a pickup in government awarding new projects in the infrastructure space.
- Focus on diversification of lending book to new areas, such as health care equipment, technology infrastructure, and used vehicles to de-risk the business.

CE disbursement was healthy

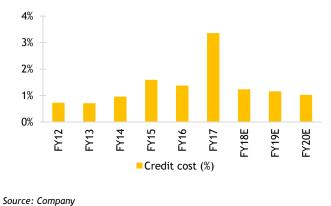


Source: Company

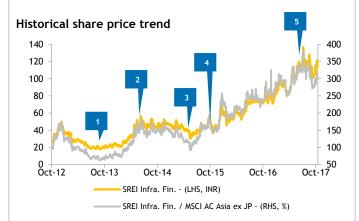
Financial Metrics

- Credit cost to drop from 3.4% in FY17 to 1.2% in FY18 on lower NPL accretion. Improvement in economic growth to aid asset quality recovery.
- Loan growth to pick up from 6% to 12% YoY in FY18E. CE will be the key driver for growth.
- Fee income witnessing strong momentum as demand for equipment on rental improves.
- We forecast ROE improvement from 6.1% in FY17 to 9.2% in FY19E on lower credit cost, higher loan growth and better fee income growth

Credit cost is expected to fall to 1% by FY20



Price Drivers



Source: Company, Maybank Kim Eng

- 1. Slowdown in infrastructure lending and increase in NPLs weighed on the stock price.
- 2. New government's plan to increase infrastructure spending led to optimising of infrastructure financiers.
- 3. Delay in monetisation of telecom tower business (VIOM) pushed the stock price down.
- Announcement of transaction to acquire 50% of JV with BNP Paribas. BV and EPS accretive deal led to rally in the stock price.
- 5. Pick up in commercial equipment sales volume leading to improving outlook on loan growth

Swing Factors

Upside

- Strong recovery in infrastructure lending can push the loan growth higher than expected.
- Better than expected NPLs in FY18-19E.

Downside

- Delay in a pick-up in infrastructure lending could hamper the loan growth revival.
- Delay in monetisation on investments in road and rural network projects.

vishal@maybank-ke.co.in





FYE 31 Mar	FY16A	FY17A	FY18E	FY19E	FY20E
Key Metrics					
Core P/E (x)	94.4	24.0	17.4	12.7	9.6
Core FD P/E (x)	94.4	24.0	17.4	12.7	9.6
P/BV (x)	1.8	1.3	1.2	1.1	1.0
P/NTA (x)	1.8	1.3	1.2	1.1	1.0
Net dividend yield (%)	0.4	0.4	0.6	0.8	0.9
INCOME STATEMENT (INR m)					
Interest income	31,475.7	39,280.0	45,477.0	50,912.1	57,706.8
Interest expense	(23,107.5)	(26,279.7)	(30,591.2)	(34,146.3)	(38,652.3)
Net interest income	8,368.2	13,000.3	14,885.8	16,765.8	19,054.5
Net insurance income	0.0	0.0	0.0	0.0	0.0
Net fees and commission	502.5	332.3	448.6	583.2	729.0
Other income	641.2	7,201.5	2,778.8	3,651.3	4,647.7
Total non-interest income	1,143.7	7,533.8	3,227.4	4,234.5	5,376.7
Operating income	9,511.9	20,534.1	18,113.2	21,000.3	24,431.2
Staff costs	(1,448.6)	(2,015.6)	(2,116.4)	(2,268.8)	(2,454.8)
Other operating expenses	(4,279.1)	(7,196.8)	(7,654.0)	(8,365.4)	(9,297.7)
Operating expenses	(5,727.7)	(9,212.4)	(9,770.4)	(10,634.1)	(11,752.5)
Pre-provision profit	3,784.2	11,321.7	8,342.8	10,366.2	12,678.7
Loan impairment allowances	(2,712.5)	(7,720.7)	(3,362.3)	(3,561.4)	(3,624.6)
Other allowances	(12.3)	0.0	0.0	0.0	0.0
Associates & JV income	(0.5)	(0.5)	(0.5)	(0.5)	(0.5)
Pretax profit Income tax	1,061.3	3,600.5 (1,173.3)	4,979.9 (1,622.8)	6,804.3 (2,217.2)	9,053.6 (2,950.1)
Minorities	112.4	(1,173.3)	150.0	130.0	(2,730.1)
Discontinued operations	0.0	0.0	0.0	0.0	0.0
Reported net profit	729.6	2,432.7	3,507.2	4,717.1	6,163.5
Core net profit	729.6	2,432.7	3,507.2	4,717.1	6,163.5
DALLANCE CHEET (IND m)					
BALANCE SHEET (INR m) Cash & deposits with banks	6,641.5	9,320.0	10,438.4	11,899.8	13,803.7
Sec. under resale agreements	0.041.3	9,320.0	0.0	0.0	0.0
Derivatives financial assets	0.0	0.0	0.0	0.0	0.0
Dealing securities	0.0	0.0	0.0	0.0	0.0
Available-for-sale securities	0.0	0.0	0.0	0.0	0.0
Investment securities	0.0	0.0	0.0	0.0	0.0
Loans & advances	203,244.8	256,320.0	287,078.4	327,269.4	379,632.5
Central bank deposits	0.0	0.0	0.0	0.0	0.0
Investment in associates/JVs	21,698.2	12,819.0	12,204.2	13,094.6	14,240.7
Insurance assets	0.0	0.0	0.0	0.0	0.0
Fixed assets	14,319.7	30,087.7	31,537.5	34,957.1	38,911.4
Intangible assets	0.0	0.0	0.0	0.0	0.0
Other assets	6,394.8	22,532.3	15,590.4	19,836.3	20,100.5
Total assets	252,299.0	331,079.0	356,848.9	407,057.2	466,688.8
Deposits from customers	0.0	0.0	0.0	0.0	0.0
Deposits from banks & FIs	0.0	0.0	0.0	0.0	0.0
Derivatives financial instruments	0.0	0.0	0.0	0.0	0.0
Subordinated debt	17,239.4	24,485.4	26,293.7	29,403.9	32,306.8
Other securities in issue	0.0	0.0	0.0	0.0	0.0
Other borrowings	189,487.4	237,556.2	267,250.7	308,674.6	358,062.5
Insurance liabilities Other liabilities	0.0 12,387.5	0.0 22,683.7	0.0 13,855.8	0.0 15,342.8	0.0 17,108.9
Total liabilities	219,114.3	284,725.3	307,400.2	353,421.3	407,478.2
Share capital	5,032.4	5,032.4	5,032.4	5,032.4	5,032.4
Reserves	28,140.3	41,315.4	44,410.4	48,597.6	54,172.3
Shareholders' funds	33,172.7	46,347.8	49,442.8	53,630.0	59,204.7
Preference shares	0.0	0.0	0.0	0.0	0.0
Minority interest	12.0	5.9	5.9	5.9	5.9
Minority interest Total equity	12.0 33,184.7	5.9 46,353.7	5.9 49,448.7	53,635.9	59,210.6



FYE 31 Mar	FY16A	FY17A	FY18E	FY19E	FY20E
Key Ratios					
Growth (%)					
Net interest income	12.3	55.4	14.5	12.6	13.7
Non-interest income	(66.4)	558.7	(57.2)	31.2	27.0
Operating expenses	(3.3)	60.8	6.1	8.8	10.5
Pre-provision profit	(23.4)	199.2	(26.3)	24.3	22.3
Core net profit	(43.5)	233.4	44.2	34.5	30.7
Gross loans	5.1	24.8	11.7	13.8	15.8
Customer deposits	na	na	na	na	na
Total assets	2.6	31.2	7.8	14.1	14.6
Profitability (%)					
Non-int. income/Total income	12.0	36.7	17.8	20.2	22.0
Average lending yields	14.53	16.09	16.16	16.06	15.84
Average financing yields	14.53	16.09	16.16	16.06	15.84
Average cost of funds	11.27	11.21	11.01	10.81	10.6
Net interest margin	3.86	5.33	5.29	5.29	5.23
Net income margin	3.25	4.88	5.15	5.25	5.23
Cost/income	60.2	44.9	53.9	50.6	48.
Liquidity (%)					
Loans/customer deposits	nm	nm	nm	nm	nm
Asset quality (%)					
Net NPL	3.1	2.0	1.6	1.3	1.1
Gross NPL	4.0	2.9	2.7	2.5	2.3
Gross NPF	4.0	2.9	2.7	2.5	2.3
(SP+GP)/average gross loans	1.4	3.4	1.2	1.2	1.0
(SP+GP)/average gross financing	1.4	3.4	1.2	1.2	1.0
Loan loss coverage	23.1	33.4	40.4	48.4	53.4
Capital adequacy (%)					
CET1	12.5	13.8	12.0	11.5	11.0
Tier 1 capital	12.5	13.8	12.0	11.5	11.0
Risk-weighted capital	17.5	18.9	18.5	17.7	17.
	17.5	10.7	10.3	.,,,	
Returns (%)					
ROAE	2.2	6.1	7.3	9.2	10.9
ROAA	0.3	0.8	1.0	1.2	1.4
Shareholders equity/assets	13.1	14.0	13.9	13.2	12.

Source: Company; Maybank

Research Offices

REGIONAL

Sadiq CURRIMBHOY

Regional Head, Research & Economics (65) 6231 5836 sadiq@maybank-ke.com.sg

WONG Chew Hann, CA

Regional Head of Institutional Research (603) 2297 8686 wchewh@maybank-ib.com

ONG Seng Yeow

Regional Head of Retail Research (65) 6231 5839 ongsengyeow@maybank-ke.com.sg

TAN Sin Mui

Director of Research

(65) 6231 5849 sinmui@kimeng.com.hk

Suhaimi ILIAS

Chief Economist
Malaysia | Philippines

(603) 2297 8682 suhaimi_ilias@maybank-ib.com

CHUA Hak Bin

Regional Thematic Macroeconomist (65) 6231 5830 chuahb@maybank-ke.com.sg

LEE Ju Ye

Singapore (65) 6231 5844 leejuye@maybank-ke.com.sg

Saktiandi SUPAAT

Head, FX Research (65) 6320 1379 saktiandi@maybank.com.sg

STRATEGY

Sadiq CURRIMBHOY

Global Strategist

(65) 6231 5836 sadiq@maybank-ke.com.sg

Willie CHAN

Hong Kong / Regional

(852) 2268 0631 williechan@kimeng.com.hk

WONG Chew Hann, CA Head of Research (603) 2297 8686 wchewh@maybank-ib.com

Strategy

Desmond CH'NG, ACA

(603) 2297 8680 desmond.chng@maybank-ib.com

· Banking & Finance

LIAW Thong Jung (603) 2297 8688 tjliaw@maybank-ib.com • Oil & Gas Services- Regional

ONG Chee Ting, CA (603) 2297 8678 ct.ong@maybank-ib.com • Plantations - Regional

Mohshin AZIZ (603) 2297 8692 mohshin.aziz@maybank-ib.com
• Aviation - Regional • Petrochem

YIN Shao Yang, CPA

(603) 2297 8916 samuel.y@maybank-ib.com • Gaming - Regional • Media

TAN Chi Wei, CFA

(603) 2297 8690 chiwei.t@maybank-ib.com • Power • Telcos

WONG Wei Sum, CFA

(603) 2297 8679 weisum@maybank-ib.com

LEE Yen Ling (603) 2297 8691 lee.yl@maybank-ib.com • Building Materials • Glove • Ports • Shipping

(603) 2297 8612 ivan.yap@maybank-ib.com
• Automotive • Semiconductor • Technology

Kevin WONG (603) 2082 6824 kevin.wong@maybank-ib.com
• REITs • Consumer Discretionary

LIEW Wei Han (603) 2297 8676 weihan.l@maybank-ib.com

Consumer Staples

Adrian WONG

(603) 2297 8675 adrian.wkj@maybank-ib.com • Constructions • Healthcare

Jade TAM

(603) 2297 8687 jade.tam@maybank-ib.com • Media • Building Materials

Mohd Hafiz Hassan (603) 2082 6819 mohdhafiz.ha@mavbank-ib.com

Small & Mid Caps

TEE Sze Chiah Head of Retail Research (603) 2082 6858 szechiah.t@maybank-ib.com

Nik Ihsan Raia Abdullah, MSTA, CFTe

nikmohdihsan.ra@maybank-ib.com

HONG KONG / CHINA

Christopher WONG (852)2268 0652 christopherwong@kimeng.com.hk • HK & China Properties

Jacqueline KO, CFA (852) 2268 0633 jacquelineko@kimeng.com.hk • Consumer Staples & Durables

Ka Leong LO, CFA (852) 2268 0630 kllo@kimeng.com.hk

Consumer Discretionary & Auto

Mitchell KIM

(852) 2268 0634 mitchellkim@kimeng.com.hk

Internet & Telcos

Ning MA, CFA (852) 2268 0672 ningma@kimeng.com.hk

Ricky NG, CFA (852) 2268 0689 rickyng@kimeng.com.hk

Regional Renewables

HK & China Properties

Sonija LI, CFA, FRM (852) 2268 0641 sonijali@kimeng.com.hk Gaming

Stefan CHANG, CFA

(852) 2268 0675 stefanchang@kimeng.com.hk
• Technology - Regional

Tony Ren, CFA (852) 2268 0640 tonyren@kimeng.com.hk Healthcare & Pharmaceutical

Jigar SHAH Head of Research

(91) 22 6623 2632 jigar@maybank-ke.co.in • Strategy • Oil & Gas • Automobile • Cement

(91) 22 6623 2607 vishal@maybank-ke.co.in

Banking & Financials

(91) 22 6623 2606 neerav@maybank-ke.co.in · Software Technology · Telcos

Vishal PERIWAL

(91) 22 6623 2605 vishalperiwa@maybank-ke.co.in

Infrastructure

SINGAPORE

Neel SINHA Head of Research (65) 6231 5838 neelsinha@maybank-ke.com.sg

- Strategy
 SMID Caps Regional

CHUA Su Tye (65) 6231 5842 chuasutye@maybank-ke.com.sg • REITs

Derrick HENG, CFA

(65) 6231 5843 derrickheng@maybank-ke.com.sg • Transport • Property • REITs (Office)

Luis HILADO (65) 6231 5848 luishilado@maybank-ke.com.sg

Telcos

John CHEONG, CFA (65) 6231 5845 johncheong@maybank-ke.com.sg • Small & Mid Caps • Healthcare

NG Li Hiang (65) 6231 5840 nglihiang@maybank-ke.com.sg

INDONESIA

Isnaputra ISKANDAR Head of Research (62) 21 8066 8680

isnaputra.iskandar@maybank-ke.co.id

• Strategy • Metals & Mining • Cement

Rahmi MARINA (62) 21 8066 8689

rahmi.marina@mavbank-ke.co.id Banking & Finance

Aurellia SETIABUDI

(62) 21 8066 8691

aurellia.setiabudi@maybank-ke.co.id
• Property

Janni ASMAN

(62) 21 8066 8687 janni.asman@maybank-ke.co.id • Cigarette • Healthcare • Retail

Adhi TASMIN

(62) 21 8066 8694 adhi.tasmin@maybank-ke.co.id

Plantations

PHII IPPINES

Minda OLONAN Head of Research

(63) 2 849 8840 minda_olonan@maybank-atrke.com Strategy

Katherine TAN (63) 2 849 8843

kat_tan@maybank-atrke.com
Banks • Construction

Maria LAPIZ Head of Institutional Research Dir (66) 2257 0250 | (66) 2658 6300 ext 1399

Maria.Lemaybank-ke.co.th
Strategy • Consumer • Materials • Ind. Estates
• Oil & Gas • Telcos

Sittichai DUANGRATTANACHAYA

(66) 2658 6300 ext 1393 Sittichai.D@maybank-ke.co.th • Services Sector • Transport • Property • Telcos

Tanawat RUENBANTERNG (66) 2658 6300 ext 1394

Tanawat, R@maybank-ke.co.th

 Banks & Diversified Financials Ornmongkol TANTITANATORN (66) 2658 6300 ext 1395

ornmongkol.t@maybank-ke.co.th

Oil & Gas

Sukit UDOMSIRIKUL Head of Retail Research (66) 2658 5000 ext 5090 Sukit.u@maybank-ke.co.th

Ekachai TARAPORNTIP Deputy Head 66) 2658 5000 ext 1530

Ekachai.t@maybank-ke.co.th

Surachai PRAMUALCHAROENKIT (66) 2658 5000 ext 1470 Surachai.p@maybank-ke.co.th • Auto • Conmat • Contractor • Steel

Suttatip PEERASUB (66) 2658 5000 ext 1430 suttatip.p@maybank-ke.co.th • Media • Commerce

Sutthichai KUMWORACHAI (66) 2658 5000 ext 1400

sutthichai.k@maybank-ke.co.th
• Energy • Petrochem

Termporn TANTIVIVAT (66) 2658 5000 ext 1520

termporn.t@maybank-ke.co.th
• Property

Jaroonpan WATTANAWONG (66) 2658 5000 ext 1404 jaroonpan.w@maybank-ke.co.th • Transportation • Small cap

Poonpat CHAIKUMHAN, CFA (66) 2658 5000 ext 1511 poonpat.c@maybank-ke.co.th • Electronics • ICT

· Food, Transportation Wiiit ARAYAPISIT

Sorrabhol VIRAMETEEKUL Head of Digital Research (66) 2658 5000 ext 1550 sorrabhol.V@maybank-ke.co.th

(66) 2658 5000 ext 1450 wijit.a@maybank-ke.co.th Strategist

VIETNAM

chuyen.le@maybank-kimeng.com.vn • Oil & Gas

TRUONG Quang Binh, Deputy Head, Retail Resea (84) 4 44 555 888 x 8087

binh.truong@maybank-kimeng.com.vn • Rubber Plantation • Tyres and Tubes • Oil&Gas

NGUYEN Thi Sony Tra Mi

LE Hong Lien, ACCA Head of Institutional Research (84) 8 44 555 888 x 8181 lien.le@maybank-kimeng.com.vn
• Strategy • Consumer • Diversified

THAI Quang Trung, CFA

Deputy Head, Institutional Research (84) 8 44 555 888 x 8180 trung.thai@maybank-kimeng.com.vn • Real Estate • Construction • Materials

LE Nguyen Nhat Chuyer (84) 8 44 555 888 x 8082

NGUYEN Thi Ngan Tuyen, Head of Retail Research (84) 8 44 555 888 x 8081

tuyen.nguyen@maybank-kimeng.com.vn
• Food & Beverage • Oil&Gas • Banking

TRINH Thi Ngoc Diep (84) 4 44 555 888 x 8208 diep.trinh@maybank-kimeng.com.vn • Technology • Utilities • Construction

(84) 8 44 555 888 x 8084 mi.nguyen@maybank-kimeng.com.vn • Port Operation • Pharmaceutical · Food & Beverage

NGUYEN Thanh Lam (84) 4 44 555 888 x 8086 thanhlam.nguyen@maybank-kimeng.com.vn • Technical Analysis



APPENDIX I: TERMS FOR PROVISION OF REPORT, DISCLAIMERS AND DISCLOSURES

DISCLAIMERS

This research report is prepared for general circulation and for information purposes only and under no circumstances should it be considered or intended as an offer to sell or a solicitation of an offer to buy the securities referred to herein. Investors should note that values of such securities, if any, may fluctuate and that each security's price or value may rise or fall. Opinions or recommendations contained herein are in form of technical ratings and fundamental ratings. Technical ratings may differ from fundamental ratings as technical valuations apply different methodologies and are purely based on price and volume-related information extracted from the relevant jurisdiction's stock exchange in the equity analysis. Accordingly, investors' returns may be less than the original sum invested. Past performance is not necessarily a guide to future performance. This report is not intended to provide personal investment advice and does not take into account the specific investment objectives, the financial situation and the particular needs of persons who may receive or read this report. Investors should therefore seek financial, legal and other advice regarding the appropriateness of investing in any securities or the investment strategies discussed or recommended in this report.

The information contained herein has been obtained from sources believed to be reliable but such sources have not been independently verified by Maybank Investment Bank Berhad, its subsidiary and affiliates (collectively, "MKE") and consequently no representation is made as to the accuracy or completeness of this report by MKE and it should not be relied upon as such. Accordingly, MKE and its officers, directors, associates, connected parties and/or employees (collectively, "Representatives") shall not be liable for any direct, indirect or consequential losses or damages that may arise from the use or reliance of this report. Any information, opinions or recommendations contained herein are subject to change at any time, without prior notice.

This report may contain forward looking statements which are often but not always identified by the use of words such as "anticipate", "believe", "estimate", "intend", "plan", "expect", "forecast", "predict" and "project" and statements that an event or result "may", "will", "can", "should", "could" or "might" occur or be achieved and other similar expressions. Such forward looking statements are based on assumptions made and information currently available to us and are subject to certain risks and uncertainties that could cause the actual results to differ materially from those expressed in any forward looking statements. Readers are cautioned not to place undue relevance on these forward-looking statements. MKE expressly disclaims any obligation to update or revise any such forward looking statements to reflect new information, events or circumstances after the date of this publication or to reflect the occurrence of unanticipated events.

MKE and its officers, directors and employees, including persons involved in the preparation or issuance of this report, may, to the extent permitted by law, from time to time participate or invest in financing transactions with the issuer(s) of the securities mentioned in this report, perform services for or solicit business from such issuers, and/or have a position or holding, or other material interest, or effect transactions, in such securities or options thereon, or other investments related thereto. In addition, it may make markets in the securities mentioned in the material presented in this report. One or more directors, officers and/or employees of MKE may be a director of the issuers of the securities mentioned in this report to the extent permitted by law.

This report is prepared for the use of MKE's clients and may not be reproduced, altered in any way, transmitted to, copied or distributed to any other party in whole or in part in any form or manner without the prior express written consent of MKE and MKE and its Representatives accepts no liability whatsoever for the actions of third parties in this respect.

This report is not directed to or intended for distribution to or use by any person or entity who is a citizen or resident of or located in any locality, state, country or other jurisdiction where such distribution, publication, availability or use would be contrary to law or regulation. This report is for distribution only under such circumstances as may be permitted by applicable law. The securities described herein may not be eligible for sale in all jurisdictions or to certain categories of investors. Without prejudice to the foregoing, the reader is to note that additional disclaimers, warnings or qualifications may apply based on geographical location of the person or entity receiving this report.

Malaysia

Opinions or recommendations contained herein are in the form of technical ratings and fundamental ratings. Technical ratings may differ from fundamental ratings as technical valuations apply different methodologies and are purely based on price and volume-related information extracted from Bursa Malaysia Securities Berhad in the equity analysis.

Singapore

This report has been produced as of the date hereof and the information herein may be subject to change. Maybank Kim Eng Research Pte. Ltd. ("Maybank KERPL") in Singapore has no obligation to update such information for any recipient. For distribution in Singapore, recipients of this report are to contact Maybank KERPL in Singapore in respect of any matters arising from, or in connection with, this report. If the recipient of this report is not an accredited investor, expert investor or institutional investor (as defined under Section 4A of the Singapore Securities and Futures Act), Maybank KERPL shall be legally liable for the contents of this report, with such liability being limited to the extent (if any) as permitted by law.

Thailand

Except as specifically permitted, no part of this presentation may be reproduced or distributed in any manner without the prior written permission of Maybank Kim Eng Securities (Thailand) Public Company Limited. Maybank Kim Eng Securities (Thailand) Public Company Limited ("MBKET") accepts no liability whatsoever for the actions of third parties in this respect.

Due to different characteristics, objectives and strategies of institutional and retail investors, the research reports of MBKET Institutional and Retail Research Department may differ in either recommendation or target price, or both. MBKET Retail Research is intended for retail investors (http://kelive.maybank-ke.co.th) while Maybank Kim Eng Institutional Research is intended only for institutional investors based outside Thailand only.

The disclosure of the survey result of the Thai Institute of Directors Association ("IOD") regarding corporate governance is made pursuant to the policy of the Office of the Securities and Exchange Commission. The survey of the IOD is based on the information of a company listed on the Stock Exchange of Thailand and the market for Alternative Investment disclosed to the public and able to be accessed by a general public investor. The result, therefore, is from the perspective of a third party. It is not an evaluation of operation and is not based on inside information. The survey result is as of the date appearing in the Corporate Governance Report of Thai Listed Companies. As a result, the survey may be changed after that date. MBKET does not confirm nor certify the accuracy of such survey result.

The disclosure of the Anti-Corruption Progress Indicators of a listed company on the Stock Exchange of Thailand, which is assessed by Thaipat Institute, is made in order to comply with the policy and sustainable development plan for the listed companies of the Office of the Securities and Exchange Commission. Thaipat Institute made this assessment based on the information received from the listed company, as stipulated in the form for the assessment of Anti-corruption which refers to the Annual Registration Statement (Form 56-1), Annual Report (Form 56-2), or other relevant documents or reports of such listed company. The assessment result is therefore made from the perspective of Thaipat Institute that is a third party. It is not an assessment of operation and is not based on any inside information. Since this assessment is only the assessment result as of the date appearing in the assessment result, it may be changed after that date or when there is any change to the relevant information. Nevertheless, MBKET does not confirm, verify, or certify the accuracy and completeness of the assessment result.

US

This third-party research report is distributed in the United States ("US") to Major US Institutional Investors (as defined in Rule 15a-6 under the Securities Exchange Act of 1934, as amended) only by Maybank Kim Eng Securities USA Inc ("Maybank KESUSA"), a broker-dealer registered in the US (registered under Section 15 of the Securities Exchange Act of 1934, as amended). All responsibility for the distribution of this report by Maybank KESUSA in the US shall be borne by Maybank KESUSA. This report is not directed at you if MKE is prohibited or restricted by any legislation or regulation in any jurisdiction from making it available to you. You should satisfy yourself before reading it that Maybank KESUSA is permitted to provide research material concerning investments to you under relevant legislation and regulations. All U.S. persons receiving and/or accessing this report and wishing to effect transactions in any security mentioned within must do so with: Maybank Kim Eng Securities USA Inc. 777 Third Avenue 21st Floor New York, New York 1- (212) 688-8886 and not with, the issuer of this report.



HK

This document is being distributed by Maybank Kim Eng Securities (London) Ltd ("Maybank KESL") which is authorized and regulated, by the Financial Conduct Authority and is for Informational Purposes only. This document is not intended for distribution to anyone defined as a Retail Client under the Financial Services and Markets Act 2000 within the UK. Any inclusion of a third party link is for the recipients convenience only, and that the firm does not take any responsibility for its comments or accuracy, and that access to such links is at the individuals own risk. Nothing in this report should be considered as constituting legal, accounting or tax advice, and that for accurate guidance recipients should consult with their own independent tax advisers.

DISCLOSURES

Legal Entities Disclosures

Malaysia: This report is issued and distributed in Malaysia by Maybank Investment Bank Berhad (15938- H) which is a Participating Organization of Bursa Malaysia Berhad and a holder of Capital Markets and Services License issued by the Securities Commission in Malaysia. Singapore: This report is distributed in Singapore by Maybank KERPL (Co. Reg No 198700034E) which is regulated by the Monetary Authority of Singapore. Indonesia: PT Maybank Kim Eng Securities ("PTMKES") (Reg. No. KEP-251/PM/1992) is a member of the Indonesia Stock Exchange and is regulated by the Financial Services Authority (Indonesia). Thailand: MBKET (Reg. No.0107545000314) is a member of the Stock Exchange of Thailand and is regulated by the Ministry of Finance and the Securities and Exchange Commission. Philippines: Maybank ATRKES (Reg. No.01-2004-00019) is a member of the Philippines Stock Exchange and is regulated by the Securities and Exchange Commission. Vietnam: Maybank Kim Eng Securities Limited (License Number: 117/GP-UBCK) is licensed under the State Securities Commission of Vietnam. Hong Kong: KESHK (Central Entity No AAD284) is regulated by the Securities and Futures Commission. India: Kim Eng Securities India Private Limited ("KESI") is a participant of the National Stock Exchange of India Limited and the Bombay Stock Exchange and is regulated by Securities and Exchange Board of India ("SEBI") (Reg. No. INZ000010538). KESI is also registered with SEBI as Category 1 Merchant Banker (Reg. No. INM 000011708) and as Research Analyst (Reg No: INH000000057) US: Maybank KESUSA is a member of/ and is authorized and regulated by the FINRA - Broker ID 27861. UK: Maybank KESL (Reg No 2377538) is authorized and regulated by the Financial Conduct Authority.

Disclosure of Interest

Malaysia: MKE and its Representatives may from time to time have positions or be materially interested in the securities referred to herein and may further act as market maker or may have assumed an underwriting commitment or deal with such securities and may also perform or seek to perform investment banking services, advisory and other services for or relating to those companies.

Singapore: As of 3 November 2017, Maybank KERPL and the covering analyst do not have any interest in any companies recommended in this research report.

Thailand: MBKET may have a business relationship with or may possibly be an issuer of derivative warrants on the securities /companies mentioned in the research report. Therefore, Investors should exercise their own judgment before making any investment decisions. MBKET, its associates, directors, connected parties and/or employees may from time to time have interests and/or underwriting commitments in the securities mentioned in this report.

Hong Kong: As of 3 November 2017, KESHK and the authoring analyst do not have any interest in any companies recommended in this research report.

India: As of 3 November 2017, and at the end of the month immediately preceding the date of publication of the research report, KESI, authoring analyst or their associate / relative does not hold any financial interest or any actual or beneficial ownership in any shares or having any conflict of interest in the subject companies except as otherwise disclosed in the research report.

In the past twelve months KESI and authoring analyst or their associate did not receive any compensation or other benefits from the subject companies or third party in connection with the research report on any account what so ever except as otherwise disclosed in the research report.

MKE may have, within the last three years, served as manager or co-manager of a public offering of securities for, or currently may make a primary market in issues of, any or all of the entities mentioned in this report or may be providing, or have provided within the previous 12 months, significant advice or investment services in relation to the investment concerned or a related investment and may receive compensation for the services provided from the companies covered in this report.

OTHERS

Analyst Certification of Independence

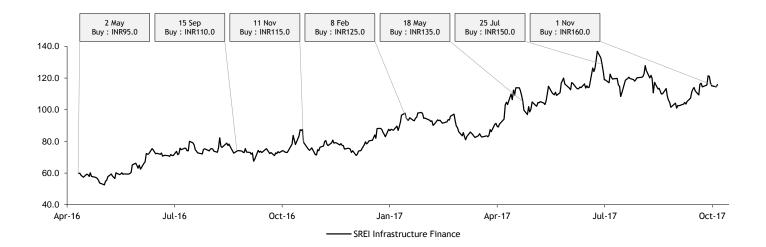
The views expressed in this research report accurately reflect the analyst's personal views about any and all of the subject securities or issuers; and no part of the research analyst's compensation was, is or will be, directly or indirectly, related to the specific recommendations or views expressed in the report.

Reminder

Structured securities are complex instruments, typically involve a high degree of risk and are intended for sale only to sophisticated investors who are capable of understanding and assuming the risks involved. The market value of any structured security may be affected by changes in economic, financial and political factors (including, but not limited to, spot and forward interest and exchange rates), time to maturity, market conditions and volatility and the credit quality of any issuer or reference issuer. Any investor interested in purchasing a structured product should conduct its own analysis of the product and consult with its own professional advisers as to the risks involved in making such a purchase.

No part of this material may be copied, photocopied or duplicated in any form by any means or redistributed without the prior consent of MKE.

Historical recommendations and target price: SREI Infrastructure Finance (SREI IN)



Definition of Ratings

Maybank Kim Eng Research uses the following rating system

BUY Return is expected to be above 10% in the next 12 months (excluding dividends)

HOLD Return is expected to be between - 10% to +10% in the next 12 months (excluding dividends)

SELL Return is expected to be below -10% in the next 12 months (excluding dividends)

Applicability of Ratings

The respective analyst maintains a coverage universe of stocks, the list of which may be adjusted according to needs. Investment ratings are only applicable to the stocks which form part of the coverage universe. Reports on companies which are not part of the coverage do not carry investment ratings as we do not actively follow developments in these companies.

Malaysia

Maybank Investment Bank Berhad (A Participating Organisation of Bursa Malaysia Securities Berhad) 33rd Floor, Menara Maybank, 100 Jalan Tun Perak, 50050 Kuala Lumpur Tel: (603) 2059 1888;

Fax: (603) 2078 4194

Stockbroking Business: Level 8, Tower C, Dataran Maybank, No.1, Jalan Maarof 59000 Kuala Lumpur Tel: (603) 2297 8888 Fax: (603) 2282 5136

Philippines

Maybank ATR Kim Eng Securities Inc. 17/F, Tower One & Exchange Plaza Ayala Triangle, Ayala Avenue Makati City, Philippines 1200

Tel: (63) 2 849 8888 Fax: (63) 2 848 5738

South Asia Sales Trading

Kevin Foy Regional Head Sales Trading kevinfoy@maybank-ke.com.sg Tel: (65) 6636-3620 US Toll Free: 1-866-406-7447

Malavsia Joann Lim joann.lim@maybank-ib.com

Tel: (603) 2717 5166 Indonesia Harianto Liong

harianto.liong@maybank-ke.co.id Tel: (62) 21 2557 1177

New York Andrew Dacey adacey@maybank-keusa.com Tel: (212) 688 2956

Vietnam

Patrick Mitchell patrick.mitchell@maybank-kimeng.com.vn Tel: (84)-8-44-555-888 x8080

Singapore

Maybank Kim Eng Securities Pte Ltd Maybank Kim Eng Research Pte Ltd 50 North Canal Road Singapore 059304

Tel: (65) 6336 9090

Hong Kong

Kim Eng Securities (HK) Ltd Level 30, Three Pacific Place, 1 Queen's Road East, Hong Kong

Tel: (852) 2268 0800 Fax: (852) 2877 0104

Thailand

Maybank Kim Eng Securities (Thailand) Public Company Limited 999/9 The Offices at Central World, 20th - 21st Floor, Rama 1 Road Pathumwan, Bangkok 10330, Thailand

Tel: (66) 2 658 6817 (sales) Tel: (66) 2 658 6801 (research)

North Asia Sales Trading

Andrew Lee andrewlee@kimeng.com.hk Tel: (852) 2268 0283 US Toll Free: 1 877 837 7635

Thailand

Tanasak Krishnasreni Tanasak.K@maybank-ke.co.th Tel: (66)2 658 6820

London Scott Kinnear-Nock

SKinnear-nock@maybank-ke.co.uk Tel: (44) 207-332-0221

India Manish Modi

manish@maybank-ke.co.in Tel: (91)-22-6623-2601

Philippines

Keith Roy keith_roy@maybank-atrke.com

Tel: (63) 2 848-5288

London

Maybank Kim Eng Securities (London) Ltd 77 Queen Victoria Street London EC4V 4AY, UK

Tel: (44) 20 7332 0221 Fax: (44) 20 7332 0302

Indonesia

PT Maybank Kim Eng Securities Sentral Senayan III, 22nd Floor Jl. Asia Afrika No. 8 Gelora Bung Karno, Senayan Jakarta 10270, Indonesia

Tel: (62) 21 8066 8500 Fax: (62) 21 8066 8501

Vietnam

Maybank Kim Eng Securities Limited 4A-15+16 Floor Vincom Center Dong Khoi, 72 Le Thanh Ton St. District 1 Ho Chi Minh City, Vietnam

Tel: (84) 844 555 888 Fax: (84) 8 38 271 030

New York

Maybank Kim Eng Securities USA 777 Third Avenue, 21st Floor New York, NY 10017, U.S.A.

Tel: (212) 688 8886 Fax: (212) 688 3500

India

Kim Eng Securities India Pvt Ltd 2nd Floor, The International, 16, Maharishi Karve Road, Churchgate Station, Mumbai City - 400 020, India

Tel: (91) 22 6623 2600 Fax: (91) 22 6623 2604

Saudi Arabia

In association with Anfaal Capital Villa 47, Tujjar Jeddah Prince Mohammed bin Abdulaziz Street P.O. Box 126575 Jeddah 21352

Tel: (966) 2 6068686 Fax: (966) 26068787

www.maybank-ke.com | www.maybank-keresearch.com